

V.00 I

Vocabulary

Word Knowledge

Contraction Bingo!

Objective

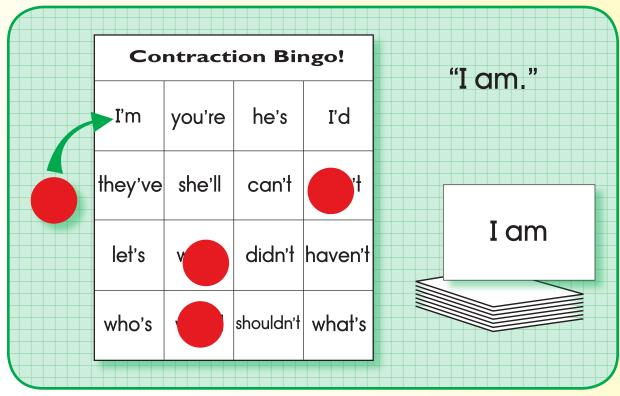
The student will identify contractions.

Materials

- Bingo cards (Activity Master V.001.AM1a V.001.AM1b) Each card has different contractions.
- Word cards (Activity Master V.001.AM2a V.001.AM2d)
- Counters

Students identify contractions by playing a bingo-type game.

- 1. Place the word cards face down in a stack. Provide each student with a bingo card and counters.
- 2. Taking turns, students select the top card and read the words.
- 3. Look for the matching contraction on the bingo card. If there is a match, place a counter on that contraction. Return card to the bottom of the stack.
- 4. The game is finished when one card is covered with counters and a student says "Contraction Bingo!"
- 5. Peer evaluation



Extensions and Adaptations

Use other contractions and bingo cards with different words (Activity Master P.004.AM3).



Contraction Bingo!			
I'm	you're	he's	I'd
they've	she'll	can't	don't
let's	we're	didn't	haven't
who's	who'll	shouldn't	what's



Contraction Bingo!			
she's	you'd	we've	they'll
couldn't	isn't	they're	here's
weren't	that's	I'll	hasn't
there's	aren't	won't	I've

8



Contraction Bingo!

V.001.AM2a Iam you are I would he is they have she will can not do not

2



Contraction Bingo!

V.001.A1120	Contraction Bingo!
let us	we are
did not	have not
who is	who will
should not	what is



V.001.AM2c

she is	you would
we have	they will
could not	is not
they are	here is



Contraction Bingo!

V.001.AM2d	Contraction Bingo!
were not	that is
I will	has not
there is	are not
will not	Ihave

~

Vocabulary

Word Knowledge

Synonym Dominoes



Objective

The student will identify synonyms.

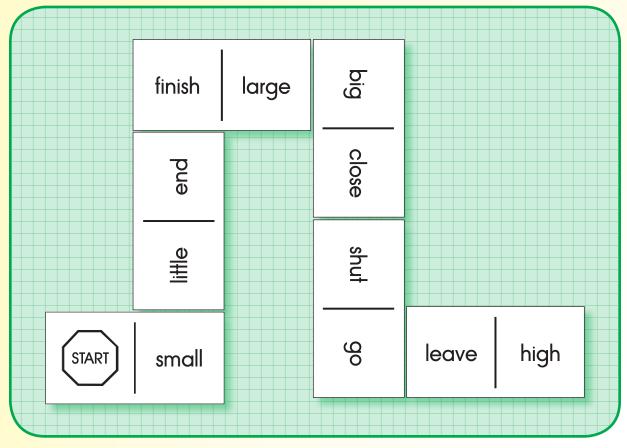
Materials

Synonym domino cards (Activity Master V.002.AM1a - V.002.AM1b)

Activity

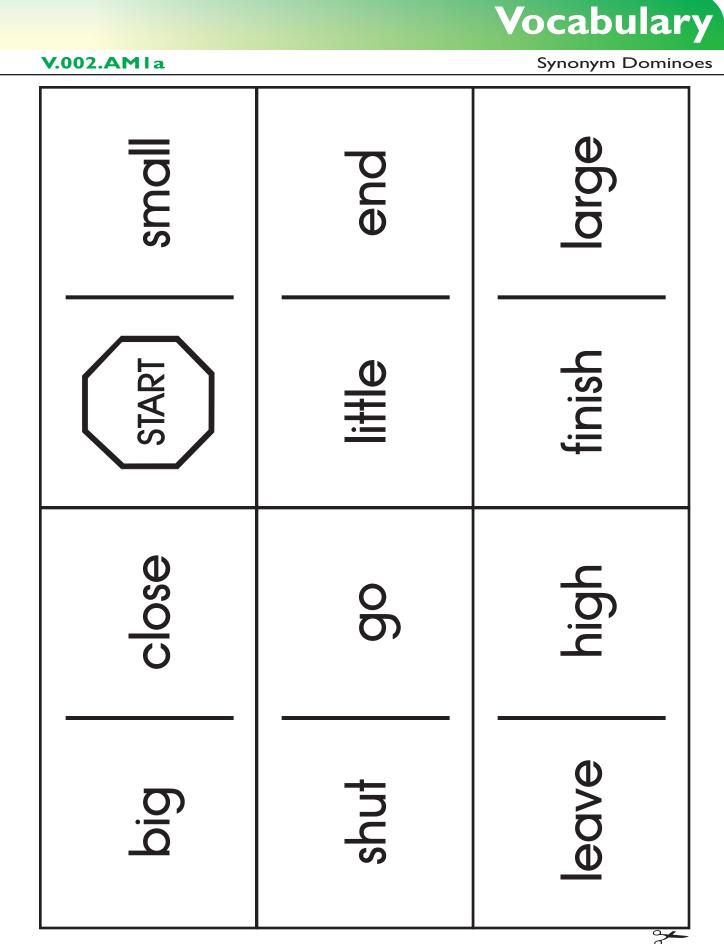
Students identify synonyms by playing a domino game.

- 1. Scatter synonym domino cards face up on a flat surface.
- 2. Taking turns, student one places the START domino on the table, and reads the word on the other end of the domino (i.e., small).
- 3. Looks for a domino with a synonym (i.e., little). Connects it to the domino.
- 4. Student two reads the word on the other side of the domino (i.e., end) and finds the domino with a matching synonym and reads word. Connects it to the domino.
- 5. Continue until all the dominoes are connected.
- 6. Peer evaluation



Extensions and Adaptations

Use antonym dominoes (Activity Master V.002.AM2a -V.002.AM2b).

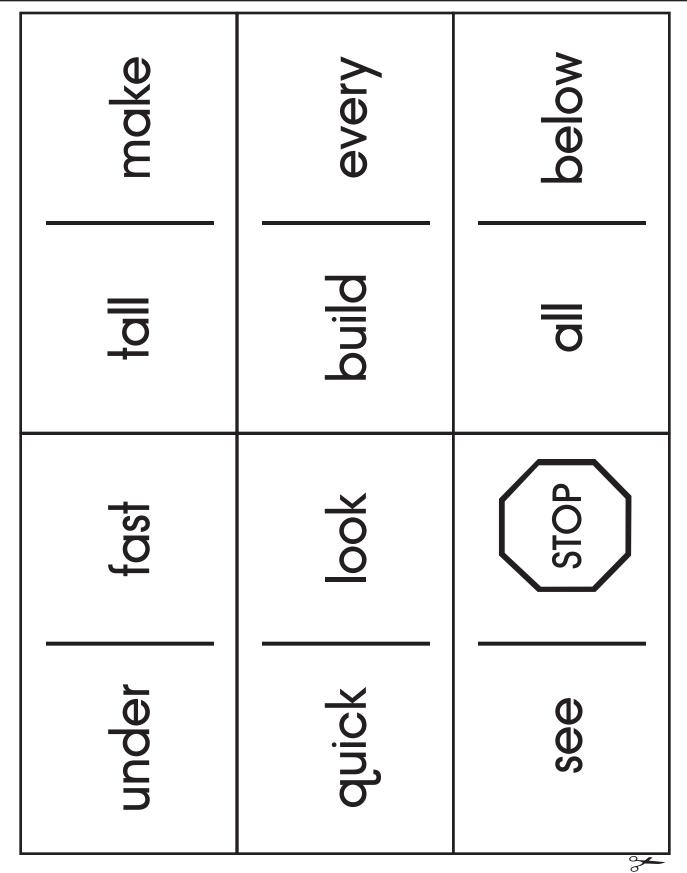


START/small, little/end, finish/large, big/close, shut/go, leave/high

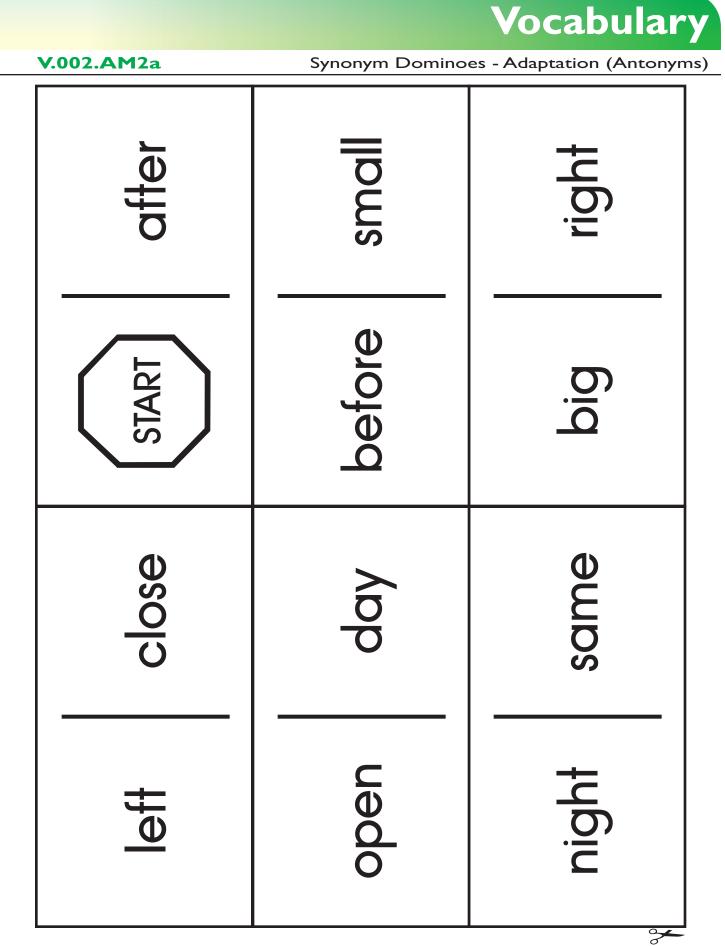


Synonym Dominoes

V.002.AMIb



tall/make, build/every, all/below, under/fast, quick/look, see/STOP

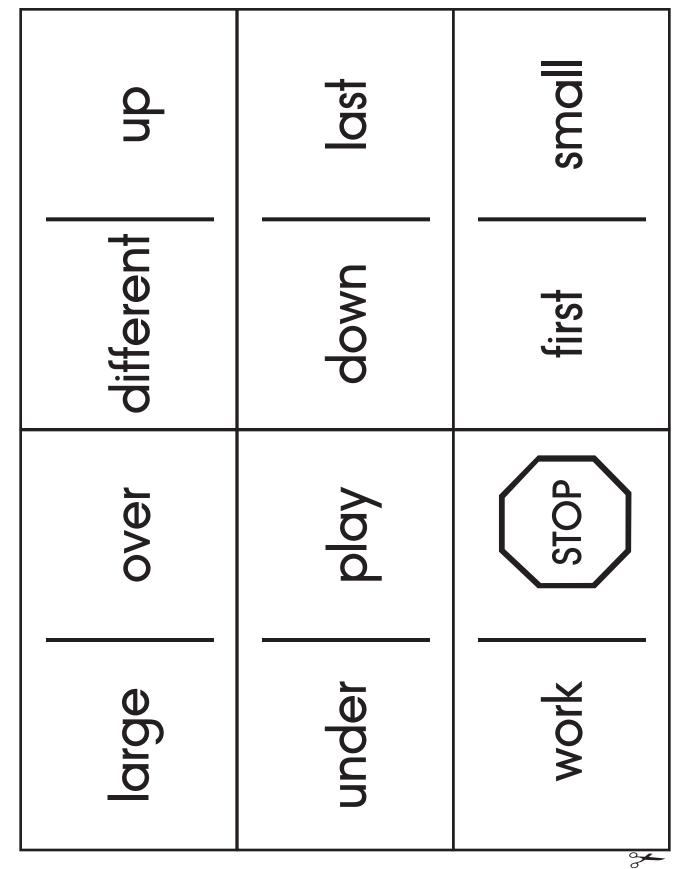


START/after, before/small, big/right, left/close, open/day, night/same



Synonym Dominoes - Adaptation (Antonyms)

V.002.AM2b



different/up, down/last, first/small, large/over, under/play, work/STOP



V.003

Word Knowledge

Opposites Attract

Objective

The student will identify antonyms.

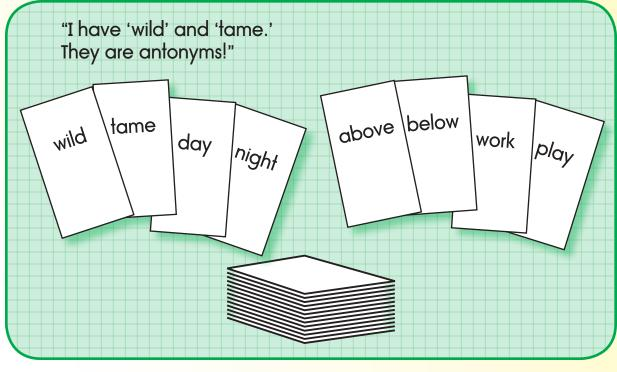
Materials

Word cards (Activity Master V.003.AM1a - V.003.AM1j)

Activity

Students identify antonyms by playing a card game.

- 1. Divide the word cards into three equal stacks. Each student gets one stack and the remaining stack is the "lake."
- 2. Students check their cards for matching antonyms. Read the words and place the matching sets down. For example, "I have wild and tame, they are antonyms."
- 3. Student one asks for a specific antonym for one of the cards that he is holding. For example, "Do you have a card that is the opposite of cold?"
- 4. If yes, student two gives the antonym (i.e., hot) to student one who reads both words. Places match down. If no, student two says, "Go fishing for an antonym!" Student one selects the top card from the "lake" stack.
- 5. Student two takes a turn.
- 6. Continue game until all cards are matched.
- 7. Peer evaluation



Extensions and Adaptations

Do an open sort with word cards.



over	under	work
play	before	after

8



Opposites Attract





wild	tame	always
never	above	below



Opposites Attract

no	yes	add
subtract	day	night

 \sim

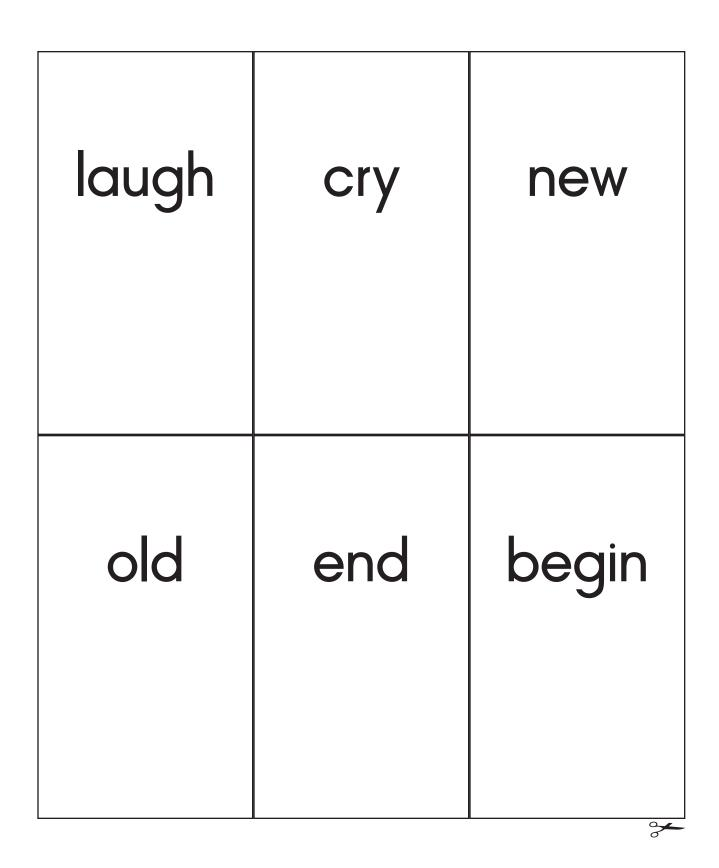


long	short	funny
sad	more	Iess

 \sim



Opposites Attract





łhere	here	out
in	pass	fail

~



Opposites Attract

fix	break	awake
asleep	fancy	plain



cool	warm	Sour
sweet	lost	found

 \sim



Opposites Attract



Vocabulary

Word Knowledge

Synonym-Antonym Connections

Objective

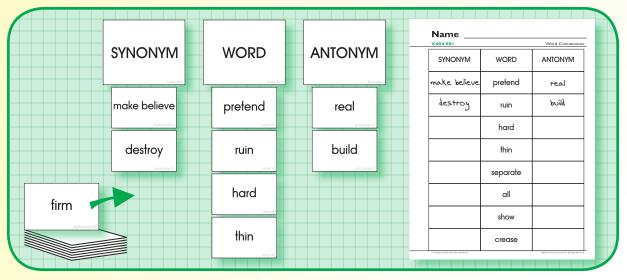
The student will identify synonyms and antonyms.

Materials

- Header cards (Activity Master V.004.AM1)
- Word cards (Activity Master V.004.AM2)
- Synonym and antonym cards (Activity Master V.004.AM3a V.004.AM3b)
- Student sheet (Activity Master V.004.SS1)
- Pencils

Students identify synonyms and antonyms by playing a game.

- Place header cards face up in a row at the center in the following order: SYNONYM, WORD, ANTONYM. Place word cards face up in a column under the WORD header card. Place synonym and antonyms cards face down in a stack. Provide each student with a student sheet.
- Taking turns, students select the top card from the stack and read it. (e.g., "firm").
- 3. Determines if it is a synonym or antonym by reading the designation at the bottom of the card (i.e., synonym).
- 4. Read the words in the middle column and determine where the synonym or antonym card should be placed (i.e., next to "hard").
- 5. Reverse roles and continue until all words are placed.
- 6. Record synonyms and antonyms next to the words on student sheet.
- 7. Teacher evaluation



Extensions and Adaptations

Find synonym and antonyms of target words (Activity Master V.004.SS2).

V.004

Vocabulary

header
b B B B B B B B B B B B B B B B B B B B



V.004.AM2
ruin
thin word
all
Crease word



Synonym-Antonym Connections

V.004.AM3a	Synonym-Antonym Connections
make believe	destroy synonym
firm	narrow synonym
apart	everybody synonym
display	wrinkle
synonym cards	synonym Artic

2-3 Student Center Activities: Vocabulary

V.004.AM3a



Synonym-Antonym Connections	V.004.AM3b
real	build
soft	wide
together antonym	nobody antonym
hide	smooth antonym

2006 The Florida Center for Reading Research (Revised July, 2007)

Name

V.004.SSI

Synonym-Antonym Connections

SYNONYM	WORD	ANTONYM
	pretend	
	ruin	
	hard	
	thin	
	separate	
	all	
	show	
	crease	

Name

Synonym-Antonym Connections

V.004.SS2

SYNONYM	WORD	ANTONYM



V.005



Word Knowledge

Abbreviation Match-Up

Objective

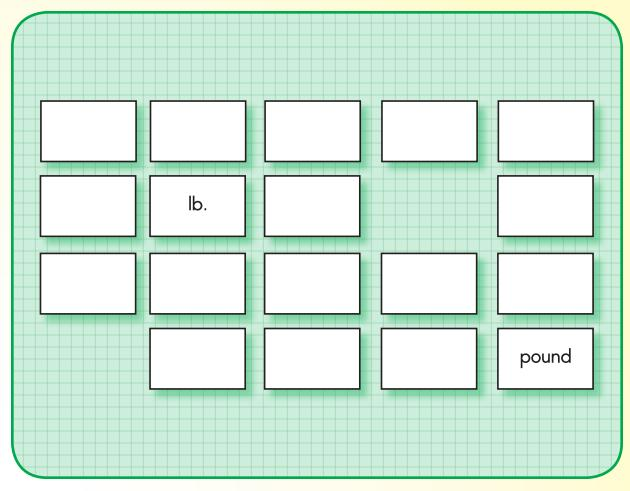
The student will identify abbreviations.

Materials

Abbreviation cards (Activity Master V.005.AM1a - V.005.AM1e)

Students match abbreviations to their corresponding words by playing a memory game.

- 1. Place the abbbreviation cards face down in rows.
- 2. Taking turns, students turn over two cards. Read the abbreviations and words (e.g., lb. and pound). If the cards match, place the matched cards aside. If the cards do not match, return the cards face down in their original spots.
- 3. Continue until all the cards are matched.
- 4. Peer evaluation



Extensions and Adaptations

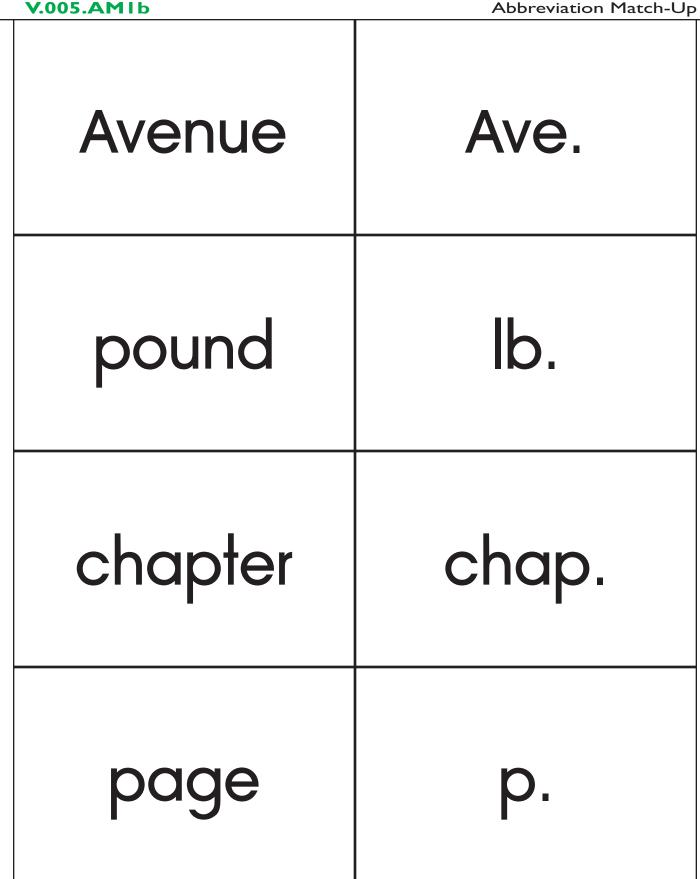
• Use other abbreviations and corresponding words.



Abbreviation Match-Up V.005.AMIa ounce OZ. mathematics math hr. hour Mister Mr.

8





S



Abbreviation Match-Up

V.005.AMIc





V.005.AMId	Abbreviation Match-Up
Tuesday	Tues.
Junior	Jr.
Captain	Capt.
miles per hour	mph



Abbreviation Match-Up

V.005.AMIe

Saturday	Sat.
United States	U.S.
Florida	FL
Celsius	C.

8



V.006

Vocabulary

Word Knowledge

Homophone Hunt

Objective

The student will identify homophones.


A Materials

- Flip pages (Activity Master V.006.AM1a V.006.AM1e) Copy, laminate, cut, compile book, and staple. Cut up to the gray line in between flip pages. Staple to card stock or poster board for better handling.
- Student sheet (Activity Master V.006.SS1a V.006.SS1b) There are two students sheets. These can be used individually or copied back to back.
- Answer Key (Activity Master V.006.AM2a V.006.AM2b)
- Pencil

Activity

Students choose the correct homophone in a flip book to complete sentences.

- 1. Place flip book at the center. Provide each student with a student sheet.
- 2. The student "flips" the pages in the flip book and selects a pair of homophones and reads them.
- 3. "Flips" through the sentence pages to find the two sentences that correspond to the homophones.
- 4. Writes the correct homophone in the blanks of the corresponding sentence on the student sheet.
- 5. Continue until student sheet is complete.
- 6. Teacher evaluation



Extensions and Adaptations

Add pages to flip book (Activity Master V.006.AM3).

Vocabu	arv
VUCabu	ary

Homophone Hunt

V.006.AMIa

٦

sentence	There is a in the shoelace.	The students turned in papers.
sentence	Your choices are pizza hamburgers.	He made his hrough the forest.
homophone	t o N	four four

٦

Γ

V.006.AMIb	Homophone Hunt
The helps to move the boat.	Connie ate cake and left the rest.
Don was happy when he cut his leg.	I willa story about my trip.
od v	k b t t t t t t t t t t t t t t t t t t



Homophone Hunt

V.006.AMIc

Do you draw with your left or hand?	Theresa her bed.
He got paid mowing the grass.	The
there	some

2006 The Florida Center for Reading Research (Revised July, 2007)

V.006.AMId	Homophone Hunt
There are corners in a square.	How many pounds does the dog?
The of two plus five is seven.	A bike has lires.
write right	k no



Homophone Hunt

V.006.AMIe

she went the store to buy milk.	He stood because there wereseats.
she threw the ball over	Do you how to play basketball?
weigh	made w

2006 The Florida Center for Reading Research (Revised July, 2007)



V.006.SSIa

Homophone Hunt

Homophones #1

Your choices are pizza hamburgers.
There is a in the shoelace.
Theresa her bed.
The students turned in papers.
Don was happy when he cut his leg.
Do you how to play basketball?
I will a story about my trip.
Connie ate cake and left the rest.
He got paid mowing the grass.
Do you draw with your left or hand?

Homophone Hunt

V.006.SSIb

Homophones #2

The cleans the house.		
He made his through the forest.		
The of two plus five is seven.		
There are corners in a square.		
A bike has tires.		
How many pounds does the dog?		
She threw the ball over		
She went the store to buy milk.		
The helps to move the boat.		
He stood because there were seats.		



V.006.AM2a

Homophone Hunt

Homophones #1 Answer Key

Your choices are pizza <u>or</u> hamburgers.

There is a \underline{knot} in the shoelace.

Theresa <u>made</u> her bed.

The students turned in their papers.

Don was <u>not</u> happy when he cut his leg.

Do you know how to play basketball?

I will <u>write</u> a story about my trip.

Connie ate <u>some</u> cake and left the rest.

He got paid <u>for</u> mowing the grass.

Do you draw with your left or right hand?



Homophone Hunt

V.006.AM2b

Homophones #2 Answer Key

The maid cleans the house.

He made his way through the forest.

The <u>sum</u> of two plus five is seven.

There are <u>four</u> corners in a square.

A bike has two tires.

How many pounds does the dog weigh?

She threw the ball over there.

She went to the store to buy milk.

The <u>oar</u> helps to move the boat.

He stood because there were <u>no</u> seats.

		Vocabulary
V.006.AM3		Homophone Hunt
	_	
	J	L

Word Knowledge

Homograph Hitch

Objective

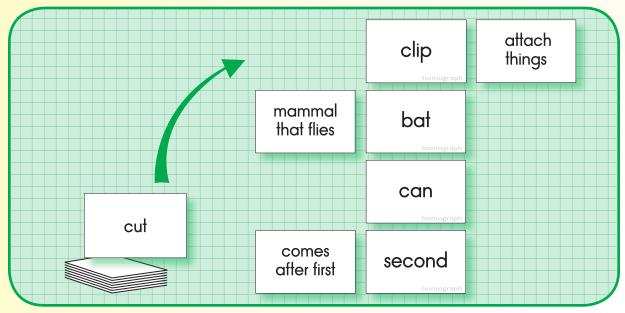
The student will identify homographs.

Materials

- Homograph cards (Activity Master V.007.AM1)
- Meaning cards (Activity Master V.007.AM2a V.007.AM2b)
- Student sheet (Activity Master V.007.SS1a V.007.SS1b) There are two student sheets.
- Pencils

Students identify the meaning of homographs by playing a matching game.

- 1. Place homograph cards face up in a column at the center. Place meaning cards face down in a stack. Provide each student with a different student sheet.
- 2. Taking turns, students select the top meaning card from the stack and read it (e.g., cut).
- 3. Read the words in the column and determine which word best matches the meaning (i.e., clip).
- 4. Place the meaning card to one side of the homograph card. Reread the homograph and meaning.
- 5. Continue until each homograph has a meaning card on both sides (i.e., cut and attach things).
- 6. Complete student sheets by writing sentences to match identified meanings.
- 7. Teacher evaluation



Extensions and Adaptations

Make new homograph and meaning cards. Write corresponding sentences (Activity Master V.007.SS2).



V.007



Homograph Hitch

V.007.AMI



2-3 Student Center Activities: Vocabulary

homograph cards



Homograph Hitch

V.007.AM2a

	V.007.AMZa
cut	comes after first
baseball equipment	used to hear
a device to weigh things	able to
circle	unusual
meaning cards	



Homograph Hitch

1.007.141125	Homograph Hitch
attach things	unit of time
mammal that flies	part of a corn plant
outer covering of fish	metal container
bell sound	not cooked much
meaning cards	

meaning cards

Homograph Hitch

V.007.SSIa

Homograph	Two sentences showing two different meanings
clip	
second	
bat	
ear	

V.007.SSIb

Homograph Hitch

Homograph	Two sentences showing two different meanings
scale	
can	
ring	
rare	

Homograph Hitch

V.007.SS2

Homograph	Two sentences showing two different meanings			





Spin Sort



Objective

The student will identify contractions, synonyms, antonyms, abbreviations, homophones, and homographs.

Materials

- Spinner (Activity Master V.008.AM1) Laminate.
- Header cards (Activity Master V.008.AM2)
- Word cards (Activity Master V.008.AM3a V.008.AM3d)
- Student sheet (Activity Master V.008.SS)
- Pencils

Activity

Students sort words by playing a spinner game.

- 1. Place the spinner with header cards face up in a row at the center. Shuffle word cards and place in a stack face down.
- 2. Taking turns, student one spins the spinner and reads the category that the arrow lands on.
- 3. Looks through the stack and selects a word card that belongs to the category and reads it.
- 4. Places it under the corresponding header card.
- 5. Continue until all cards are sorted. Note: If spinner lands on a category that is complete (i.e., five cards), student spins again.
- 6. Complete the student sheet.
- 7. Teacher evaluation

contraction	abbreviation	homophone	homograph	antonym	synonym
	ounce-oz.			start-finish	too-also
	Doctor-Dr.				

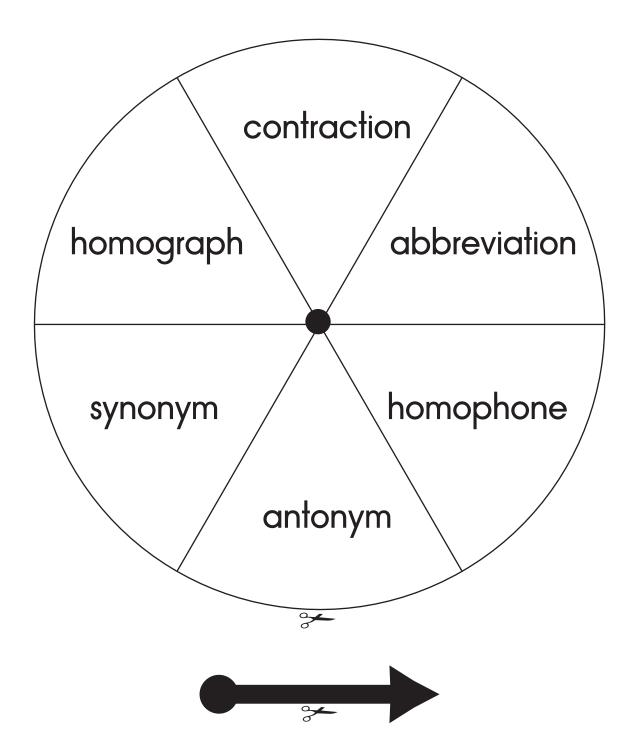
Extensions and Adaptations

- Write sentences using the pairs of words on paper or the back of the student sheet.
- Make other word cards to sort.



Spin Sort

V.008.AMI





header cards

Spin Sort

V.008.AM3a

Spin Sort	1.000.A1154
she'd- she would	they'll- they will
won't-will not	he's-he is
wouldn't- would not	let-allow
almost-nearly	stop-end
word cards	8

word cards

Spin Sort
00-0130
nany-few
nost-least
octor-Dr.

word cards

2006 The Florida Center for Reading Research (Revised July, 2007)

Spin Sort

V.008.AM3c

ounce-oz.	October-Oct.
Mister-Mr.	Junior-Jr.
hour-our	sea-see
eye-I	sail-sale
word cards	~

word cards

Vocabulary			
V.008.AM3d	Spin Sort		
through-threw	well - a hole dug for water - how you feel		
left - direction - did leave	ball - toy that bounces - royal dance		
tick - sound of a clock - small insect	saw - a cutting tool - did see		

8

Spin Sort

V.008.SS

contraction	abbreviation	antonym	synonym	homophone	homograph

2006 The Florida Center for Reading Research (Revised July, 2007)